

E9W591-

base number

Options

Options

1.To build a product code in our configurator select the specify button on the base model # product page

2. To build a manual product code on this datasheet choose from the options listed below in blue font and add the suffix to the base model #

GENERAL

Series: Mini Corniche	
Brand: Platek	
Division: Exterior	
Mounting Type: Surface	
Mounting Location: Wall	
Subcategory: Wallwash	

Mounting Type: Surface
Mounting Location: Wall
Subcategory: Wallwash
PHYSICAL
Shape: Rectangle
Length (mm): 100
Length (in): 3 15/16
Width (mm): 32
Width (in): 1 1/4
Height (mm): 32
Height (in): 1 1/4
Extension (mm): 55
Extension (in): 2 ³ / ₁₆
Light Distribution: Adjustable / Direct
Weight (kg): 1.2
Weight (lbs): 2.6
Screws: A4 stainless steel
Diffuser: Clear tempered glass
Gasket: Gore-Tex valve to prevent condensation inside the fitting.
Fixture Finish: BLK / WHI / GRY / COR / ANT / BRZ
Fixture Material: Extruded Aluminum
ELECTRICAL

ELECTRICAL	
Lamp Type: LED	
Total Output Wattage (W): 6	
Dimming: Bluetooth technology or DMX	
Control Gear: DMX	
Driver Included: No	
Driver Location: Remote	
Driver Type: Constant Current - Universal	
Driver Class: Class 2	
Input Voltage (V): 120 - 277	
Constant Current (MA): 500	
LED	
Number of LEDs: 4	
Color Temperature (°K): RGBW	
CRI: >80 CRI	
Lamp Life (hrs): 60000	
Special LEDs offerings: RGBW	

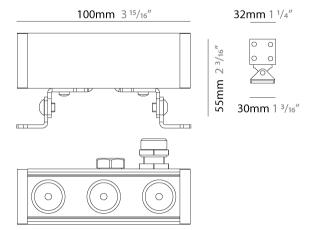
OPTICAL

Optic°: 26 / 40 / ELL

1	RATINGS AND CERTIFICATIONS
(Certified By: Certified for North American Standards
1	IP rating: IP65
Ī	IK Rating: IK07
į	Bug Rating: B1 U0 G0
į	IP rating: IP65 IK Rating: IK07

PROJECT	
ТҮРЕ	
SPECIFIER	
QUANTITY	
DATE	



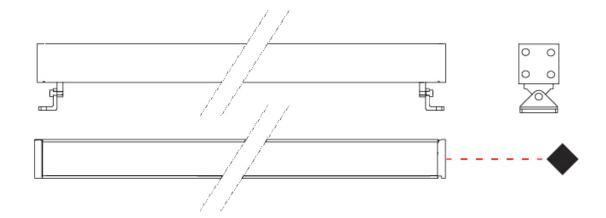






E9W591-

PROJECT	
YPE	_
PECIFIER	_
QUANTITY	_
DATE	_







E9W592-

base number

Finish Options Lens Options

1.To build a product code in our configurator select the specify button on the base model # product page

2. To build a manual product code on this datasheet choose from the options listed below in blue font and add the suffix to the base model #

GENERAL

Series: Mini Corniche	
Brand: Platek	
Division: Exterior	
Mounting Type: Surface	
Mounting Location: Wall	
Subcategory: Wallwash	

Mounting Location: Wall
Subcategory: Wallwash
PHYSICAL
Shape: Rectangle
Length (mm): 300
Length (in): 11 13/16
Width (mm): 32
Width (in): 1 ¹ / ₄
Extension (mm): 55
Extension (in): 2 ³ / ₁₆
Light Distribution: Adjustable / Direct
Weight (kg): 1.2
Weight (lbs): 2.6
Screws: A4 stainless steel
Diffuser: Clear tempered glass
Gasket: Gore-Tex valve to prevent condensation inside the fitting.
Fixture Finish: BLK / WHI / GRY / COR / ANT / BRZ
Fixture Material: Extruded Aluminum
ELECTRICAL
. T . I ED

ELECTRICAL
Lamp Type: LED
Total Output Wattage (W): 11.5
Dimming: Bluetooth technology or DMX
Driver Included: No
Driver Location: Remote
Driver Type: Constant Current - Universal
Driver Class: Class 2
Input Voltage (V): 120 - 277
Constant Current (MA): 500
LED
Number of LEDs: 8

mpat voltage (v). 120 211
Constant Current (MA): 500
LED
Number of LEDs: 8
Color Temperature (°K): RGBW
CRI: >80 CRI
Lamp Life (hrs): 60000
Special LEDs offerings: RGBW

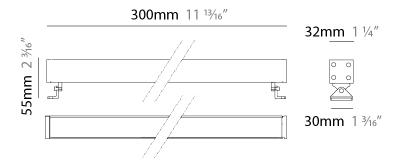
OPTICAL

Optic°: 26 / 40 / ELL

RATINGS AND CERTIFICATIONS

PROJECT	
ТҮРЕ	
SPECIFIER	
QUANTITY	
DATE	










E9W592-

PROJECT
YPE
SPECIFIER
QUANTITY
DATE







E9W593-

base number

Finish
Options

Lens	
Option	าร

1.To build a product code in our configurator select the specify button on the base model # product page

2. To build a manual product code on this datasheet choose from the options listed below in blue font and add the suffix to the base model #

GENERAL

Series: Mini Corniche
Brand: Platek
Division: Exterior
Mounting Type: Surface
Mounting Location: Wall
Subcategory: Wallwash

Mounting Type: Surface Mounting Location: Wall Subcategory: Wallwash PHYSICAL Shape: Rectangle Length (mm): 600 Length (in): 23 \(^{5}\)_{8} Width (mm): 32 Width (in): 1 \(^{1}\)_{4} Height (mm): 32 Height (in): 1 \(^{1}\)_{4} Extension (mm): 55 Extension (in): 2 \(^{3}\)_{16} Light Distribution: Adjustable / Direct Weight (kg): 1.8 Weight (lbs): 4.0 Screws: A4 stainless steel Diffuser: Clear tempered glass Gasket: Gore-Tex valve to prevent condensation inside the fitting. Fixture Finish: BLK / WHI / GRY / COR / ANT / BRZ Fixture Material: Extruded Aluminum	
Subcategory: Wallwash PHYSICAL Shape: Rectangle Length (mm): 600 Length (in): 23 $\frac{5}{6}$ Width (mm): 32 Width (in): 1 $\frac{1}{4}$ Height (mm): 32 Height (in): 1 $\frac{1}{4}$ Extension (mm): 55 Extension (in): 2 $\frac{3}{16}$ Light Distribution: Adjustable / Direct Weight (kg): 1.8 Weight (lbs): 4.0 Screws: A4 stainless steel Diffuser: Clear tempered glass Gasket: Gore-Tex valve to prevent condensation inside the fitting. Fixture Finish: BLK / WHI / GRY / COR / ANT / BRZ	Mounting Type: Surface
PHYSICAL Shape: Rectangle Length (mm): 600 Length (in): 23 $\frac{5}{6}$ Width (mm): 32 Width (in): 1 $\frac{1}{4}$ Height (mm): 32 Height (in): 1 $\frac{1}{4}$ Extension (mm): 55 Extension (in): 2 $\frac{3}{16}$ Light Distribution: Adjustable / Direct Weight (kg): 1.8 Weight (lbs): 4.0 Screws: A4 stainless steel Diffuser: Clear tempered glass Gasket: Gore-Tex valve to prevent condensation inside the fitting. Fixture Finish: BLK / WHI / GRY / COR / ANT / BRZ	Mounting Location: Wall
Shape: Rectangle Length (mm): 600 Length (in): $23\frac{5}{8}$ Width (mm): 32 Width (in): $1\frac{1}{4}$ Height (mm): 32 Height (in): $1\frac{1}{4}$ Extension (mm): 55 Extension (in): $2\frac{3}{16}$ Light Distribution: Adjustable / Direct Weight (kg): 1.8 Weight (kg): 4.0 Screws: 44 stainless steel Diffuser: Clear tempered glass Gasket: Gore-Tex valve to prevent condensation inside the fitting. Fixture Finish: $8LK / WHI / GRY / COR / ANT / BRZ$	Subcategory: Wallwash
Length (mm): 600 Length (in): 23 $\frac{7}{6}$ Width (mm): 32 Width (in): 1 $\frac{1}{4}$ Height (mm): 32 Height (in): 1 $\frac{1}{4}$ Extension (mm): 55 Extension (in): 2 $\frac{3}{16}$ Light Distribution: Adjustable / Direct Weight (kg): 1.8 Weight (lbs): 4.0 Screws: A4 stainless steel Diffuser: Clear tempered glass Gasket: Gore-Tex valve to prevent condensation inside the fitting. Fixture Finish: BLK / WHI / GRY / COR / ANT / BRZ	PHYSICAL
Length (in): 23 $\frac{5}{6}$ Width (mm): 32 Width (in): 1 $\frac{1}{7}$ Height (in): 1 $\frac{1}{7}$ Height (in): 1 $\frac{1}{4}$ Extension (mm): 55 Extension (in): 2 $\frac{3}{7}$ Extension (in): 2 $\frac{3}{7}$ Light Distribution: Adjustable / Direct Weight (kg): 1.8 Weight (lbs): 4.0 Screws: A4 stainless steel Diffuser: Clear tempered glass Gasket: Gore-Tex valve to prevent condensation inside the fitting. Fixture Finish: BLK / WHI / GRY / COR / ANT / BRZ	Shape: Rectangle
Width (mm): 32 Width (in): 1 ½ Height (mm): 32 Height (in): 1 ½ Extension (mm): 55 Extension (in): 2 ¾ Eight Distribution: Adjustable / Direct Weight (kg): 1.8 Weight (lbs): 4.0 Screws: A4 stainless steel Diffuser: Clear tempered glass Gasket: Gore-Tex valve to prevent condensation inside the fitting. Fixture Finish: BLK / WHI / GRY / COR / ANT / BRZ	Length (mm): 600
Width (in): 1 \(\frac{1}{4} \) Height (mm): 32 Height (in): 1 \(\frac{1}{4} \) Extension (mm): 55 Extension (in): 2 \(\frac{3}{16} \) Light Distribution: Adjustable / Direct Weight (kg): 1.8 Weight (lbs): 4.0 Screws: A4 stainless steel Diffuser: Clear tempered glass Gasket: Gore-Tex valve to prevent condensation inside the fitting. Fixture Finish: BLK / WHI / GRY / COR / ANT / BRZ	Length (in): 23 ⁵ / ₈
Height (mm): 32 Height (in): 1 ¹ / ₄ Extension (mm): 55 Extension (in): 2 ³ / ₁₆ Light Distribution: Adjustable / Direct Weight (kg): 1.8 Weight (lbs): 4.0 Screws: A4 stainless steel Diffuser: Clear tempered glass Gasket: Gore-Tex valve to prevent condensation inside the fitting. Fixture Finish: BLK / WHI / GRY / COR / ANT / BRZ	Width (mm): 32
Height (in): 1 ½ Extension (mm): 55 Extension (in): 2 ¾ Extension	Width (in): 1 1/4
Extension (mm): 55 Extension (in): 2 ³ / ₁₆ Light Distribution: Adjustable / Direct Weight (kg): 1.8 Weight (lbs): 4.0 Screws: A4 stainless steel Diffuser: Clear tempered glass Gasket: Gore-Tex valve to prevent condensation inside the fitting. Fixture Finish: BLK / WHI / GRY / COR / ANT / BRZ	Height (mm): 32
Extension (in): 2 $\frac{3}{16}$ Light Distribution: Adjustable / Direct Weight (kg): 1.8 Weight (lbs): 4.0 Screws: A4 stainless steel Diffuser: Clear tempered glass Gasket: Gore-Tex valve to prevent condensation inside the fitting. Fixture Finish: BLK / WHI / GRY / COR / ANT / BRZ	Height (in): 1 1/4
Light Distribution: Adjustable / Direct Weight (kg): 1.8 Weight (lbs): 4.0 Screws: A4 stainless steel Diffuser: Clear tempered glass Gasket: Gore-Tex valve to prevent condensation inside the fitting. Fixture Finish: BLK / WHI / GRY / COR / ANT / BRZ	Extension (mm): 55
Weight (kg): 1.8 Weight (lbs): 4.0 Screws: A4 stainless steel Diffuser: Clear tempered glass Gasket: Gore-Tex valve to prevent condensation inside the fitting. Fixture Finish: BLK / WHI / GRY / COR / ANT / BRZ	Extension (in): 2 ½
Weight (lbs): 4.0 Screws: A4 stainless steel Diffuser: Clear tempered glass Gasket: Gore-Tex valve to prevent condensation inside the fitting. Fixture Finish: BLK / WHI / GRY / COR / ANT / BRZ	Light Distribution: Adjustable / Direct
Screws: A4 stainless steel Diffuser: Clear tempered glass Gasket: Gore-Tex valve to prevent condensation inside the fitting. Fixture Finish: BLK / WHI / GRY / COR / ANT / BRZ	Weight (kg): 1.8
Diffuser: Clear tempered glass Gasket: Gore-Tex valve to prevent condensation inside the fitting. Fixture Finish: BLK / WHI / GRY / COR / ANT / BRZ	Weight (lbs): 4.0
Gasket: Gore-Tex valve to prevent condensation inside the fitting. Fixture Finish: BLK / WHI / GRY / COR / ANT / BRZ	Screws: A4 stainless steel
Fixture Finish: BLK / WHI / GRY / COR / ANT / BRZ	Diffuser: Clear tempered glass
	Gasket: Gore-Tex valve to prevent condensation inside the fitting.
Fixture Material: Extruded Aluminum	Fixture Finish: BLK / WHI / GRY / COR / ANT / BRZ
	Fixture Material: Extruded Aluminum
ELECTRICAL	ELECTRICAL

ECTRICAL
np Type: LED
al Output Wattage (W): 23
nming: Bluetooth technology or DMX
ntrol Gear: DMX
ver Included: No
ver Location: Remote
ver Type: Constant Current - Universal
ver Class: Class 2
ut Voltage (V): 120 - 277
nstant Current (MA): 500

Driver Type: Constant Current - Universal
Driver Class: Class 2
Input Voltage (V): 120 - 277
Constant Current (MA): 500
LED
Number of LEDs: 16
Color Temperature (°K): RGBW
CRI: >80 CRI
Lamp Life (hrs): 60000
Special LEDs offerings: RGBW
OPTICAL
Ontic ^o · 26 / 40 / ELL

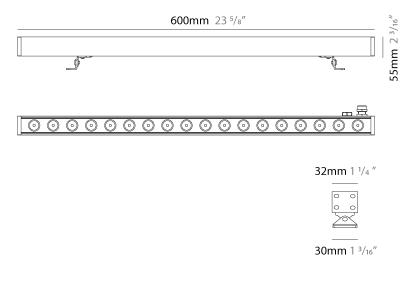
Optic°: 26 / 40 / ELL

RATINGS AND CERTIFICATIONS

RATINGS AND CERTIFICATIONS	
Certified By: Certified for North American Standards	
IP rating: IP65	
IK Rating: IK07	
Bug Rating: B1 U0 G0	

PROJECT		
TYPE		
SPECIFIER		
QUANTITY		
DATE		



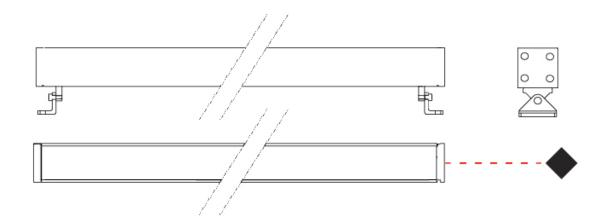






E9W593-

PROJECT	
ТҮРЕ	
SPECIFIER	
QUANTITY	
DATE	







n	W		
		h	

base number

Options

Options

1.To build a product code in our configurator select the specify button on the base model # product page

2. To build a manual product code on this datasheet choose from the options listed below in blue font and add the suffix to the base model #

GENERAL

Series: Mini Corniche	
Brand: Platek	
Division: Exterior	
Mounting Type: Surface	
Mounting Location: Wall	
Subcategory: Wallwash	

Division: Exterior
Mounting Type: Surface
Mounting Location: Wall
Subcategory: Wallwash
PHYSICAL
Shape: Rectangle
Length (mm): 900
Length (in): 35 1/16
Width (mm): 32
Width (in): 1 1/4
Height (mm): 32
Height (in): 1 1/4
Extension (mm): 55
Extension (in): 2 ³ / ₁₆
Light Distribution: Adjustable / Direct
Weight (kg): 2.2
Weight (lbs): 4.8
Screws: A4 stainless steel
Diffuser: Clear tempered glass
Gasket: Gore-Tex valve to prevent condensation inside the fitting.
Fixture Finish: BLK / WHI / GRY / COR / ANT / BRZ
Fixture Material: Extruded Aluminum
ELECTRICAL
Lamp Type: LED

ELECTRICAL
Lamp Type: LED
Total Output Wattage (W): 35
Dimming: Bluetooth technology or DMX
Control Gear: DMX
Driver Included: No
Driver Location: Remote
Driver Type: Constant Current - Universal
Driver Class: Class 2
Input Voltage (V): 120 - 277
Constant Current (MA): 500
LED
Number of LEDs: 24
Color Temperature (°K): RGBW

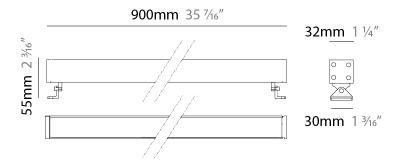
- !	Number of LEDs: 24
	Color Temperature (°K): RGBW
(CRI: >80 CRI
1	Lamp Life (hrs): 60000
	Special LEDs offerings: RGBW

OPTICAL

Optic°: 26 / 40 / ELL

PROJECT		
TYPE		
SPECIFIER		
QUANTITY		
DATE		



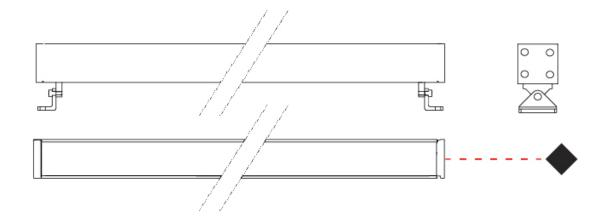






E9W612-

PROJECT	
TYPE	
SPECIFIER	
QUANTITY	
DATE	







	a		-	4	-	
-	9	W	6		-<	_

base number

Fi	nis	h
0	pti	ons

Options

l.To	build	a prod	duct c	ode in	our	confi	gura	itor.	select	the s	pecify	butto	n or
he b	ase r	nodel :	# proa	luct po	age								

2. To build a manual product code on this datasheet choose from the options listed below in blue font and add the suffix to the base model #

GENERAL

Series: Mini Corniche
Brand: Platek
Division: Exterior
Mounting Type: Surface
Mounting Location: Wall
Suhcategory: Wallwash

Mounting Type: Surface
Mounting Location: Wall
Subcategory: Wallwash
PHYSICAL
Shape: Rectangle
Length (mm): 1200
Length (in): 47 1/4
Width (mm): 32
Width (in): 1 1/4
Height (mm): 32
Height (in): 1 1/4
Extension (mm): 55
Extension (in): 2 ³ / ₁₆
Light Distribution: Adjustable / Direct
Weight (kg): 2.5
Weight (lbs): 5.5
Screws: A4 stainless steel
Diffuser: Clear tempered glass
Gasket: Gore-Tex valve to prevent condensation inside the fitting.
Fixture Finish: BLK / WHI / GRY / COR / ANT / BRZ

Fixture Material: Extruded Aluminum

ELECTRICAL
Lamp Type: LED
Total Output Wattage (W): 46
Dimming: Bluetooth technology or DMX
Control Gear: DMX
Driver Included: No
Driver Location: Remote
Driver Type: Constant Current - Universal
Driver Class: Class 2
Input Voltage (V): 120 - 277
Constant Current (MA): 500

Constant Current (MA): 500
LED
Number of LEDs: 32
Color Temperature (°K): RGBW
CRI: >80 CRI
Lamp Life (hrs): 60000
Special LEDs offerings: RGBW
OPTICAL

Optic°: 26 / 40 / ELL

RATINGS AND CERTIFICATIONS

RATINGS AND CERTIFICATIONS				
Certified By: Certified for North American Standards				
IP rating: IP65				
IK Rating: IK07				
Bug Rating: B1 U0 G0				

PROJECT			
TYPE			
SPECIFIER			
QUANTITY			
DATE			

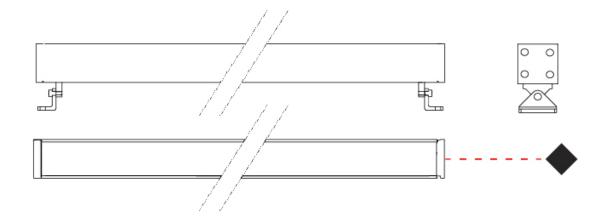
1200mm 47 ¹ / ₄ "	
000000000000000000000000000000000000000	000000
	32mm 1 1/4"
	30mm 1 ³ / ₁₆ "





E9W613-

ROJECT	
YPE	
PECIFIER	
UANTITY	
ATE	







MINI CORNICHE

PROJECT	
TYPE	
SPECIFIER	
QUANTITY	
DATE	

Fixture Finish













Digital: Not all screens are calibrated the same, and therefore, colors will appear differently between screens. **Physical:** When texture is involved, there will be variations in color, character and tone within a product series and between product families.





MINI CORNICHE

PROJECT		
TYPE		
SPECIFIER		
QUANTITY		
DATE		

LEGEND

<u></u>	floor-mounted	Ą	pivotable	*	special LED (upon request) RGB, RGBW, tunable, gold+, meat+, art+, fashion+
7	wall and ceiling: recessed and surface mounted	9	rotating	0	warm dim / natural dimming LED
\uparrow	ceiling-mounted and wall-mounted	æ	illuminate tilted	0	rechargeable battery powered
\rightarrow	wall-mounted	I	color of suspension cable	in the second	fixture with natural vivid LED (upon request)
Y	omni-directional light distribution	+	length of suspension cable	CRI	color rendering index
	direct light distribution		reflector degree selection	(K)	color temperature
X	direct/indirect light distribution	s s	super spot	LM	lumen (luminous flux)
Y	indirect light distribution	*	lens	₩	efficacy (lumens per watt)
	asymmetric light distribution	8	lens pack	UGR	Unified Glare Rating (UGR) range from 5-40
X	aura light distribution	0	shine ring	*	marine grade (AISI 316 stainless steel)
R	round wall or ceiling cut-out	0	integrated shine ring with diffuser	30	walk on
\Box	square wall or ceiling cut-out	Ċ	free individual colors 01-29	②	drive on
4	the supplied jig specifies the cutout dimensions	C	individual colors: 00 (free of charge), 01-25 (extra charge)	DSC	Dark Sky Compliance
d *.*	minimum distance (meters) lamp - object	♦	luminaire part to be colored (F1)	Ġ	Americans with Disabilities Act (less than 4" off the wall located between 27"-84" from floor)
\pm	recessed depth		luminaire part to be colored (F2)		lamp protected against explosion
<u></u>	ceiling thickness in mm		luminaire part to be colored (F3)	4	blown glass using traditional methods by master glass blower
1	ceiling thickness selection		luminaire part to be colored (F4)	● ®	acoustic material
	dimmable DP (phase), DV (0-10V), DD (dali), DS (step-dim)		luminaire part to be colored (F5)		protection class I, protection insulation
<u>~~</u>	included or excluded LED driver/transformer/ control gear	•	color of 3-circuit adaptor		protection class II, protection insulation
8	separately switchable	\odot	indirect diffuser		ETL Certified to UL and CSA Standards
•	sensor	Θ	direct diffuser	c (ՄL) us	UL Certified to UL and CSA Standards
	remote control	0	ball-proof (upon request)	(B)	CSA Certified to UL and CSA Standards
9	available upon request	0	accessory	(Z)	Certified for North American Standards

IP RATING

IP20	protected against ingress of solid bodies greater than 12.5mm (finger)
IP33	protected against ingress of solid bodies greater than 2.5mm protected against sprays of water up to 60 degrees from the vertical (rain)
IP40	protected against ingress of solid bodies greater than 1mm (wire) no protection against the ingress of moisture
IP43	protected against ingress of solid bodies greater than 1mm (wire) protected against sprays of water up to 60 degrees from the vertical (rain)
IP44	protected against ingress of solid bodies greater than 1mm (wire) protected against water splashed from all directions
IP54	protected against limited ingress of dust (wet rooms/covered outdoor areas) protected against water splashed from all directions
IP65	protected against ingress of dust protected against jets of water
IP66	protected against ingress of dust protected against powerful jets of water or heavy seas
IP67	protected against ingress of dust protected against immersion of water between 15cm - 1m for 30 minutes
IP68	protected against ingress of dust protected against immersion of water under pressure for long periods

IK RATING

above the surface)

IK02	protected against 0.2 joules impact (equivalent to 0.25kg mass dropped from 80mm above the surface)
ІКОЗ	protected against 0.35 joules impact (equivalent to 0.25kg mass dropped from 140mm above the surface)
IK04	protected against 0.5 joules impact (equivalent to 0.25kg mass dropped from 200mm above the surface)
IK05	protected against 0.7 joules impact (equivalent to 0.25kg mass dropped from 280mm above the surface)
IK06	protected against 1 joules impact (equivalent to 0.25kg mass dropped from 400mm above the surface)
IK07	protected against 2 joules impact (equivalent to 0.5kg mass dropped from 400mm above the surface) $$
IK08	protected against 5 joules impact (equivalent to 1.7kg mass dropped from 300mm above the surface)
IK09)	protected against 10 joules impact (equivalent to 5.0kg mass dropped from 200mm above the surface)

protected against 20 joules impact (equivalent to 5.0kg mass dropped from 400mm above the surface)

protected against 0.14 joules impact (equivalent to 0.25kg mass dropped from 56mm